## Thioammonium Ions. Azasulfenylation Reactions

## Marjorie C. Caserio\* and Jhong K. Kim

Department of Chemistry, University of California Irvine, California 92717

Received January 4, 1982

.....

Sulfenylating agents used in organic synthesis include sulfenyl halides (RSX, X = halogen) and, to some extent, thiosulfonium ions<sup>1</sup> (RSSR<sub>2</sub><sup>+</sup>). Surprisingly, the corresponding thioammonium ions (RSNR<sub>3</sub><sup>+</sup>) are virtually unknown.<sup>2</sup> We describe here results of a study on the incidence of (alkylthio)ammonium ions and their efficacy as azasulfenylating agents. We also describe mechanistic details of an interesting displacement reaction that converts 1,2 adducts of thiosulfonium ions and alkenes to the corresponding thioammonium adducts.

In principle, thioammonium ions are accessible by sulfenylation of amines (eq 1a) and by alkylation of sulfenamides (eq 1b).

$$RSX \xrightarrow{NR_3} RSNR_3^+ X^-$$
(1a)

$$\operatorname{RSNR}_2 \xrightarrow{\operatorname{RX}} \operatorname{RSNR}_3^+ X^- \tag{1b}$$

Attempts to sulfenylate tertiary amines with dimethyl(methylthio)sulfonium fluoroborate (1) in nitromethane led not to thioammonium ions (2) but the hydrolytic products thereof (eq 2).

. . . . .

In the absence of amine, hydrolysis of 1 was very slow.<sup>3</sup> In the presence of amine, hydrolysis was instantaneous and quantitative, even through water was not intentionally added as a reagent. Suppression of hydrolysis by careful exclusion of air, moisture, and even solvent gave only mixtures of trialkyl- and tetraalkylammonium salts and mono- and polysulfides.<sup>4</sup> If, then, thioammonium ions are formed, they must rapidly dissociate to the observed products.

Alkylation of N,N-dimethylmethanesulfenamide (4) with alkyl iodides resulted in S-N cleavage and the products of eq 3. These

$$\begin{array}{c} \text{MeSNMe}_2 + \text{RI} \xrightarrow{\text{CHCI}_3} [\text{MeSN}^+(\text{R})\text{Me}_2^+\text{I}^-] \xrightarrow{\text{RI}} \\ \textbf{4} & \textbf{2} \\ \text{Me}_2\text{NR}_2^+ + \frac{1}{2}\text{MeSSMe} + \text{I}_2 \ (3) \end{array}$$

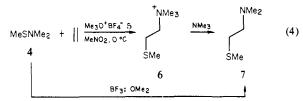
are products anticipated from thioammonium ions and iodide, but methylation with trimethyloxonium fluoroborate 5 (in MeNO<sub>2</sub>, CHCl<sub>3</sub>, or  $CH_2Cl_2$ ) similarly led to ammonium salts (Me<sub>3</sub>NH<sup>+</sup> and  $Me_4N^+$ ) and polysulfides.<sup>5,6</sup> Again, these reactions suggest that (alkylthio)ammonium ions, if formed, decompose almost at

(1) (a) Kline, M. L.; Beutow, N.; Kim, J. K.; Caserio, M. C. J. Org. Chem. 1979, 44, 1904. (b) Kim, J. K.; Caserio, M. C. Tetrahedron Lett. 1981, 4159. (c) Trost, B. M.; Murayama, E. J. Am. Chem. Soc. 1981, 103, 6529. (d) Anderson, S. A.; Kim, J. K.; Caserio, M. C. J. Org. Chem. 1978, 43, 4822.

(2) For a report on an (arylthio)ammonium salt see: Wevers, J. H.; Kloosterziel; H. J. Chem. Soc., Chem. Commun. 1975, 413.

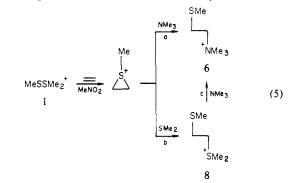
(4) The related reaction of 1 with dimethylamine gave the sulfenamide 4.
(5) See also: Heimer, N. E.; Field, L. J. Org. Chem. 1970, 35, 3012.

once.8 Therefore we tried to intercept the ions by trapping experiments with alkenes. In fact, a mixture of 4 with a 2-fold excess of alkene in CHCl<sub>3</sub> gave, upon addition of 5, moderate yields of 1-trimethylamino-2-methylthio adduct 6 by anti addition (see Table I and eq 4).<sup>10</sup> The salt adduct 6 was demethylated



to neutral adduct 7 with excess trimethylamine. The same adduct 7 was produced by BF<sub>3</sub>-catalyzed azasulfenylation of the alkene with 4.7

No doubt then, (alkylthio)ammonium ions are produced transiently on alkylation of sulfenamides, and they do effect azasulfenylation of alkenes. However, evidence for the intervention of thioammonium ions in eq 2 was less conclusive because trapping experiments with alkenes, which indeed gave adducts 6 in low yields, do not distinguish direct azasulfenylation by 2 from sulfenylation by 1 followed by capture of episulfonium intermediates with amine (eq 5a). In fact, when the thiosulfenylation adducts



8 (eq 5b) were treated with excess amine in a separate step, good yields of 1-ammonio-2-methylthio adducts 6 were obtained (eq 5c and Table I).<sup>12</sup> The reaction has generality. Thus, five- and six-ring thiosulfonium ions 913 gave cyclic adducts with alkenes, and these adducts cleaved to give acyclic ammonium salts on treatment with excess trimethylamine (see Table I). Also, the nucleophile can be varied. Thus, adducts 8 gave solvolysis products in water and methanol.

The mechanism of reaction 5c is interesting. Nucleophilic attack at carbon by either  $S_N 1$  or  $S_N 2$  mechanisms can be excluded because displacement occurs with complete retention of configuration and, with adducts from 9, is selective for the  $\alpha$  carbon (not  $\alpha'$ ) in the sequence  $C_{\alpha'} - S(Me)^+ - C_{\alpha} - C_{\beta} - S$  regardless of the degree of substitution. A possible mechanism is an eliminationaddition sequence initiated by nucleophilic attack at sulfur (eq 6). Thioammonium ions so formed could subsequently add to the alkene. Another possibility requires that episulfonium ions, formed

(10) Stereochemistry and regiochemistry was established spectroscopically and by alternate reactions. Products of anti addition of CH<sub>3</sub>SCl to cyclopentene and tetrahydropyran (ref 11) were converted to 6 on treatment with AgBF<sub>4</sub> followed bý trimethylamine. (11) Baldwin, M. J., Brown, R. K. Can. J. Chem. **1968**, 46, 1093.

(14) Hester, N. E.; Heimkamp, G. K.; Alford, G. L. Int. J. Sulfur Chem. A 1971, 1, 65. Hester, N. E.; Heimkamp, G. K. J. Org. Chem. 1973, 38, 461.

<sup>(3)</sup> In the absence of amine, 1 is stable in nitromethane for days at room temperature or below

<sup>(6)</sup> Alkylation of 4 and N,N-dimethylbenzenesulfenamide with allyl chloride or bromide also gave ammonium salts 8, both (dimethylallyl)- and (dimethyldiallyl)ammonium salts. Methylthiolation of 4 with 1 gave ammonium salts and S-N cleavage.

<sup>(7)</sup> The active reagent is presumably  $MeSN(Me)_2^+BF_3^-$ : Burg, A. B.; Woodrow, H. W. J. Am. Chem. Soc. 1954, 76, 219.

<sup>(8)</sup> We also observed that the decomposition of sulfenamides RSNR<sub>2</sub> is acid catalyzed. The plethora of products reported in the preparation of 4 (ref 9) is due to the presence of proton sources that give thioammonium ions which subsequently dissociate.

<sup>(9)</sup> Armitage, D. A.; Clark, M. J. J. Chem. Soc. C 1971, 2840. Knunyants, I. L.; Rozhkov, I. N.; Kuleshova, N. D. Izv. Akak. Nauk. SSSR, Ser. Khim. 1971, 11, 2499.

<sup>(11)</sup> Baldwin, M. J., Brown, K. K. Can. J. Chem. 1908, 40, 1095.
(12) For imaginative exploitation of the synthetic potential of this reaction see: Trost, B. M.; Shibata, T. J. Am. Chem. Soc. 1982, 104, 000,000. Trost, B. M.; Shibata, T.; Martin, S. Ibid. 1982, 104, 000.
(13) Thiosulfonium salts 9 were prepared (85%) by methylation of 1.2-

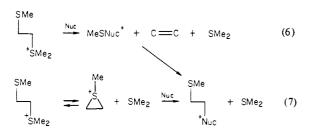
dithiane (ref 14) and 1,2-dithiolane.

## Table I. Methanesulfenyl Adducts of Alkenes

$RSX + C = C \xrightarrow[MenO_2, 0]{\circ} C RS - C - C - X \xrightarrow[rt]{NMe_3} RS - C - C - NMe_3^+$						
RSX	alkene	E	RS-C-C-X (yield)		$RS-C-C-NMe_3^+$ (yield)	
MeSNMe <sub>2</sub>	cyclopentene	$Me_{3}O^{+} \underline{af}$	SMe NMe2	(60) <sup>b</sup> (50) <sup>c</sup>		
	tetrahydropyran	$BF_{3}, OMe_{2}^{d}$ $Me_{3}O^{+}$ $BF_{3}, OMe_{2}^{d}$	Co <sup>SMe</sup> NMe₂	$(75)^{e}$ $(60)^{b}$ $(27)^{c}$ $(61)^{e}$		
	<u>cis-</u> 2-butene	Me <sub>3</sub> O <sup>+</sup>	MeS MM	e <sub>3</sub> 6c		
	trans-2-butene	Me <sub>3</sub> 0 <sup>+</sup>	MeS Me			
$MeSSMe_2^+$	- 2-methylpropene	•	MeS + SMe	$2 \stackrel{\text{8c}}{\sim} 100^{\frac{1}{6}} 64^{\frac{\text{h}}{6}}$	$90) \begin{cases} MeS + NMe_3 & 6 \\ MES + NME_3 & MES + NME_3 & MES + NME_3 \\ MES + NME_3 & MES + NME_3 & MES + $	$\sim^{42}$ (80) $\frac{g}{2}$
					-	
	<u>ci</u> s-2-butene		MeS Mez		$_{MeS}$	
	trans-2-butene		MeS <u>i</u>	8b (95)	MeS NMe <sub>3</sub>	d (78) <sup>g</sup>
(CH <sub>2</sub> ) <sup>+</sup> S	2-methylpropene		$\left\{ \begin{array}{c} (CH_2)_n \\ S \\ $	<b>2</b> 0 (90-95)	$ \begin{pmatrix} MeS(CH_2)_{\underline{n}} S & & & \\ \\ MeS(CH_2)_{\underline{n}} S & & & \\ \\ MeS(CH_2)_{\underline{n}} S & & & & \\ \end{pmatrix} $	<sup>(Me</sup> 3 80 (80)
$\underline{n} = 3, 4$				80	MeS(CH <sub>2</sub> ) <sup>n</sup> S	<sup>NMe</sup> 3 20
	<u>cis</u> -2-butene		(CH <sub>2</sub> ) <u>n</u> 5	(94-98)	$MeS(CH_2)S$	* NMe <sub>3</sub> (90)
	<u>trans</u> -2-buten	e	(CH <sub>2</sub> ) <sup>+</sup> S	(96-98)	MeS(CH <sub>2</sub> ) <sup>S</sup>	<sup>'Me</sup> 3 (90)

<sup>a</sup> Counterion was  $BF_4^{-}$ . <sup>b</sup> Isolated as the trimethylammonium salt. <sup>c</sup> Yield after demethylation of salt with Me<sub>3</sub>N in MeNO<sub>2</sub> at room temperature. <sup>d</sup> In CHCl<sub>3</sub>. <sup>e</sup> Isolated yield after distillation. <sup>f</sup> Solvent was MeNO<sub>2</sub> or 1:1 mixture of CHCl<sub>3</sub>/MeNO<sub>2</sub>. <sup>g</sup> Demethylation of the sulfonium adducts 8 was competitive with formation of ammonium adducts in the case of cis- and trans-2-butene and 3-methylpropene in MeNO<sub>2</sub>. <sup>h</sup> Thermodynamic product ratio. <sup>i</sup> Kinetic product ratio. <sup>j</sup> Structure assigned on basis of <sup>i</sup>H and <sup>i3</sup>C NMR spectrometry. Relative configuration at chiral carbons was thereby assigned but configuration at chiral sulfur is unspecified.

reversibly from the adducts 8, are trapped by external nucleophiles (eq 5 and 7).15

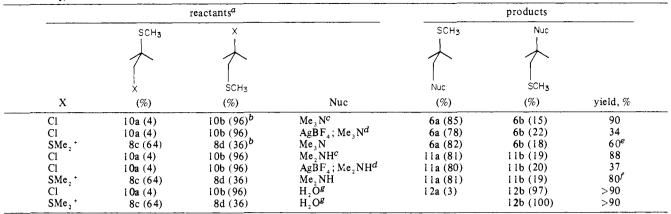


(15) For reviews on episulfonium ions see: (a) Schmid, G. H. Top. Sulfur Chem. 1977, 3, 101. (b) Smit, W. A.; Zefirov, N. S.; Bodrikov, I. V.; Krimer, M. Z. Acc. Chem. Res. 1979, 12, 282.

Experimental facts pertinent to the mechanisms in question follow. Solutions of sulfonium adducts 8a-d (see Table I) in  $CD_3NO_2$  underwent rapid sulfide exchange with dimethyl- $d_6$ sulfide (90% equilibrated in 3 min at room temperature). In the case of 8c, which is the kinetic product of addition of 1 to 2methylpropene, rearrangement occurred to give a 2:1 mixture of regioisomers 8c/8d within 4–6 h at room temperature in CD<sub>3</sub>NO<sub>2</sub>. Not only was the rate of sulfide exchange in 8c/8d faster than the rate of rearrangement  $8c \Rightarrow 8d$  but the latter was *independent* of added sulfide. This result excludes eq 6 as a possible route for rearrangement and exchange because both should show the same dependence on sulfide.

Moreover, attempts to trap sulfenyl intermediates MeSNuc+ were negative. Thus, 8a with  $(CD_3)_2S$  and excess trans-2-butene resulted in rapid sulfide exchange but no 8b. Similarly, 8b and  $(CD_3)_2S$  with excess *cis*-2-butene gave sulfide exchange but no 8a. Also, if thioammonium ions were intermediates in amine

Table II.  $S_N$  Reactions of Methanesulfenyl Adducts of 2-Methylpropene



<sup>a</sup> 25 °C in MeNO<sub>2</sub>. <sup>b</sup> Equilibrium composition. <sup>c</sup> Four days at room temperature. <sup>d</sup> AgBF<sub>4</sub> was added to chloride in MeNO<sub>2</sub> at 0 °C; the nucleophile was added to the supernatant at 25 °C. <sup>e</sup> Competitive demethylation gave Me<sub>4</sub>N<sup>+</sup> (37%). <sup>f</sup> Demethylation gave Me<sub>3</sub>NH<sup>+</sup> (14%). <sup>g</sup> With or without NaHCO<sub>3</sub>, or K<sub>2</sub>CO<sub>3</sub>, or with MeNO<sub>2</sub> as cosolvent.

displacements, considerable fragmentation to  $Me_3NH^+$  and  $Me_4N^+$  may be expected—but none was found.

The overall results strongly suggest that, in solution, the sulfonium adducts 8 dissociate reversibly to episulfonium ions (eq 7), which accounts for the observed rearrangements, sulfide exchange, and the displacement reactions.<sup>16</sup> This being so, episulfonium ions generated by authenticated routes should react with external nucleophiles to give product mixtures similar to those obtained in the present experiments. Accordingly, methanesulfenyl chloride adducts of 2-methylpropene, 10a and 10b, were prepared and converted to the corresponding azasulfenyl adducts 6 by way of episulfonium ions.<sup>17</sup> As can be seen from Table II, the same adducts in essentially the same distribution were obtained from both the chlorides 10 and the sulfonium salts 8 despite the disparity in the initial composition of regioisomers, whether or not silver fluoroborate was employed to preform the episulfonium ions. The same result was obtained with other nucleophiles ( $Me_2NH$  and  $H_2O$ ).

Although the reality of episulfonium ions has been questioned under some reaction conditions,<sup>15b</sup> we conclude that, in the reactions described herein, episulfonium ions are formed rapidly and reversibly from sulfenyl adducts of the type RS-C-C-X, where X = Cl and  $SR_2^+$ . We further suggest that the synthetically useful sulfenylation reactions of alkenes described by Trost and Shibata<sup>12</sup> proceed by a similar route—that is, by the initial rapid addition of 1 to the alkene followed by a slower nucleophilic displacement by way of episulfonium ions.

Acknowledgment. We gratefully acknowledge support of this work by Grant No. GM27319 awarded by the Institute for General Medical Sciences, DHEW.

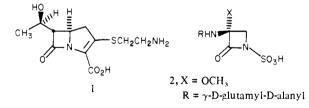
Registry No. 1 BF<sub>4</sub><sup>-</sup>, 5797-67-7; 4, 33696-21-8; 6a BF<sub>4</sub><sup>-</sup>, 81206-91-9; 6b BF<sub>4</sub><sup>-</sup>, 81206-93-1; 6c BF<sub>4</sub><sup>-</sup>, 81206-95-3; 6d BF<sub>4</sub><sup>-</sup>, 81206-97-5; 8a BF<sub>4</sub><sup>-</sup>, 81206-99-7; 8b BF<sub>4</sub><sup>-</sup>, 81207-00-3; 8c BF<sub>4</sub><sup>-</sup>, 8<sub>1</sub>207-02-5; 8d BF<sub>4</sub><sup>-</sup>, 81207-04-7; 9 (n = 3) BF<sub>4</sub><sup>-</sup>, 81207-06-9; 9 (n = 4) BF<sub>4</sub><sup>-</sup>, 81207-07-0; 10a, 19826-04-1; 10b, 13012-55-0; 11a, 81207-08-1; 11b, 81207-09-2; 12a, 27874-69-7; 12b, 33657-46-4; trans-(2-methylthiocyclohex-1-yl)trimethylammonium BF<sub>4</sub><sup>-</sup>, 81207-11-6; trans-2-methylthio-1-dimethylaminocyclohexane, 81207-12-7; trans-(3-methylthiotetrahydropyran-2yl)trimethylammonium BF<sub>4</sub><sup>-</sup>, 81207-15-0; 1,3,3-trimethyl-1,4-dithiepanium BF<sub>4</sub><sup>-</sup>, 81207-17-2; 1,2,2-trimethyl-1,4-dithiepanium BF<sub>4</sub><sup>-</sup>, 81207-19-4; 1,3,3-trimethyl-1,4-dithiocanium BF<sub>4</sub><sup>-</sup>, 81219-00-3; trans-1,2,3-trimethyl-1,4dithiepanium BF<sub>4</sub><sup>-</sup>, 81207-23-0; cis-1,2,3-trimethyl-1,4-dithiepanium BF<sub>4</sub><sup>-</sup>, 81207-25-2; trans-1,2,3-trimethyl-1,4-dithiocanium BF<sub>4</sub><sup>-</sup>, 81207-27-4; cts-1,2,3-trimethyl-1,4-dithiocanium BF<sub>4</sub><sup>-</sup>, 81207-29-6; (2,2-dimethyl-2-(3-methylthiopropyl)ethyl)trimethylammonium BF<sub>4</sub><sup>-</sup>, 81207-33-2; (2,2-dimethyl-2-(4-methylthiobutyl)ethyl)trimethylammonium BF<sub>4</sub><sup>-</sup>, 81207-35-4; (1,1-dimethyl-2-(4-methylthiobutyl)ethyl)trimethyliammonium BF<sub>4</sub><sup>-</sup>, 81207-35-4; (1,1-dimethyl-2-(4-methylthiobutyl)ethyl)trimethylammonium BF<sub>4</sub><sup>-</sup>, 81207-35-6; (R\*,R\*)-(1,2-dimethyl-2-(3-methylthiopropyl)ethyl)trimethylammonium BF<sub>4</sub><sup>-</sup>, 81207-39-8; (R\*,S\*)-(1,2-dimethyl-2-(3-methylthiopropyl)ethyl)trimethylammonium BF<sub>4</sub><sup>-</sup>, 81207-41-2; (R\*,R\*)-(1,2-dimethyl-2-(4-methylthiobutyl)ethyl)trimethylammonium BF<sub>4</sub><sup>-</sup>, 81207-43-4; (R\*,S\*)-(1,2-dimethyl-2-(4-methylthiobutyl)ethyl)trimethylammonium BF<sub>4</sub><sup>-</sup>, 81207-45-6; cyclopentene, 142-29-0; 3,4-dihydro-2H-pyran, 110-87-2; cfs-2-butene, 590-18-1; trans-2-butene, 624-64-6; 2-methylpropene, 115-11-7.

## A New $\beta$ -Lactam Synthesis

Alan J. Biloski, Richard D. Wood, and Bruce Ganem\*

Department of Chemistry, Baker Laboratory Cornell University, Ithaca, New York 14853 Received January 21, 1982

Interest in natural and semisynthetic  $\beta$ -lactam structures has recently surged with the discovery of thienamycin (1), an unusually



potent carbapenem antibiotic,<sup>1</sup> and the monobactams (e.g., sulfazecin (2), a family of monocyclic 2-azetidinone-*N*-sulfonic acids found in bacteria.<sup>2,3</sup> These substances possess reactive  $\beta$ -lactam linkages and exhibit promising antibiotic activity against both Gram-positive and Gram-negative organisms.<sup>3,4</sup> In this communication we disclose the oxidative cyclization of  $\beta$ , $\gamma$ -unsaturated amidosulfamoyl esters and related structures to N-sulfonylated halo  $\beta$ -lactams which can be dehalogenated to afford structural

(4) Abraham, E. P. Sci. Am. 1981, 244, 76.

<sup>(16)</sup> It is worth noting that the sulfonium salt produced by methylation of 1,4-dithiane is stable to NMe<sub>3</sub>—reflecting difficulty in forming an episulfonium ion by internal displacement.

<sup>(17) (</sup>a) Mueller, W. H.; Butler, P. E. J. Am. Chem. Soc. 1968, 90, 2075.
(b) Lucchini, V.; Modena, G.; Zaupa, T.; Capozzi, G. J. Org. Chem. 1982, 47, 590.

<sup>(1)</sup> For leading references, see: Salzmann, T. N.; Ratcliffe, R. N.; Christensen, B. G.; Bouffard, F. A. J. Am. Chem. Soc. 1980, 102, 6161.

<sup>(2)</sup> Imada, A.; Kitano, K.; Kintaka, K.; Muroi, M.; Asai, M. Nature (London) 1981, 289, 590.

<sup>(3)</sup> Sykes, R. B.; Cimarusti, C. M.; Bonner, D. P.; Bush, K.; Floyd, D. M.; Georgopapadakou, N. H.; Koster, W. H.; Liu, W. C.; Parker, W. L.; Principe, P. A.; Rathnum, M. L.; Slusarchyk, W. A.; Trejo, W. H.; Wells, J. S. *Nature* (London) 1981, 291 489.